

PAPER

Prospects for detecting the diffuse supernova neutrino background with JUNO

To cite this article: Angel Abusleme et al JCAP10(2022)033

View the article online for updates and enhancements.



IOP ebooks[™]

Bringing together innovative digital publishing with leading authors from the global scientific community.

Start exploring the collection-download the first chapter of every title for free.

ournal of Cosmology and Astroparticle Physics

Prospects for detecting the diffuse supernova neutrino background with JUNO



The JUNO collaboration E-mail: Juno pub comm@juno.ihep.ac.cn

Received May 19, 2022 Accepted September 9, 2022 Published October 10, 2022

Abstract. We present the detection potential for the diffuse supernova neutrino background (DSNB) at the Jiangmen Underground Neutrino Observatory (JUNO), using the inversebeta-decay (IBD) detection channel on free protons. We employ the latest information on the DSNB flux predictions, and investigate in detail the background and its reduction for the DSNB search at JUNO. The atmospheric neutrino induced neutral current (NC) background turns out to be the most critical background, whose uncertainty is carefully evaluated from both the spread of model predictions and an envisaged *in situ* measurement. We also make a careful study on the background suppression with the pulse shape discrimination (PSD) and triple coincidence (TC) cuts. With latest DSNB signal predictions, more realistic background evaluation and PSD efficiency optimization, and additional TC cut, JUNO can reach the significance of 3σ for 3 years of data taking, and achieve better than 5σ after 10 years for a reference DSNB model. In the pessimistic scenario of non-observation, JUNO would strongly improve the limits and exclude a significant region of the model parameter space.

Keywords: neutrino astronomy, neutrino detectors, supernova neutrinos, diffuse supernova neutrino background

ArXiv ePrint: 2205.08830

Contents

1	Introduction	1
2	JUNO detector	2
3	DSNB signal prediction	3
4	Background evaluation	5
	4.1 Reactor $\overline{\nu}_e$	5
	4.2 Atmospheric $\overline{\nu}_e$	5
	4.3 Cosmogenic ${}^{9}\text{Li}/{}^{8}\text{He}$	6
	4.4 Fast neutron	6
	4.5 Atmospheric ν NC background	7
5	Background suppression	9
	5.1 PSD cut	9
	5.2 TC cut	12
6	Sensitivity	12
7	Concluding remarks	18
T	he JUNO collaboration	23

1 Introduction

The explosion of the massive core-collapse supernova (SN) is one of the most powerful astrophysical phenomena in the Universe, which can release around 10^{53} ergs of energy, among which 99% is in the form of neutrinos and antineutrinos. Galactic SNe are rather rare [1], and thus the chance of a detection during the lifetime of an experiment is low. The diffuse supernova neutrino background (DSNB), which is the integrated neutrino signal from all the SN explosions in the Universe, is expected to be visible in large underground neutrino detectors. The detection of DSNB signals is important for the cosmology. It holds the precise information on the average core-collapse SN neutrino spectrum, the cosmic star-formation rate and the fraction of failed black-hole forming SNe [2–4].

The existing and future large water-Cherenkov and liquid-scintillator (LS) detectors have promising potential to first observe the DSNB via the inverse-beta-decay (IBD) reaction, $\overline{\nu}_e + p \rightarrow e^+ + n$, which consists of a prompt signal of positron and a delayed signal of neutron capture on Hydrogen or Gadolinium. Super-Kamiokande (SK) has searched for the DSNB [5– 8], but no signal has been found yet. The new Gadolinium-doped SK (SK-Gd) will greatly improve the neutron tagging efficiency and hence significantly reduce the background level, increasing the sensitivity of the DSNB [9–12]. Compared to the water-Cherenkov detectors, the LS detectors have lower energy thresholds, higher energy resolution, and more than 98% neutron tagging capability[19]. The DSNB search in LS detectors has been previously taken up by KamLAND [13, 14] and Borexino [15], whose observation of the IBD-like signal in the selected energy range is highly consistent with the expected background, setting the upper limits on the total DSNB flux.

The Jiangmen Underground Neutrino Observatory (JUNO) [16], which is under construction in South China and will be online in 2023, would be the largest ever LS detector. In this work, we give a comprehensive study on the prospects for detecting the DSNB signal at JUNO, updating the results obtained in 2015 in ref. [16]. Firstly, we revisit the DSNB signal predictions at JUNO based on the latest properties of large-scale SN numerical simulation. Then relevant background budgets will be investigated. The dominant one is from the neutral-current (NC) interaction of atmospheric neutrinos with ¹²C nuclei, which surpasses the DSNB signal by more than one order of magnitude. The systematic uncertainty of the NC background is evaluated from both the spread of model predictions and an envisaged *in situ* measurement. We provide a detailed evaluation of the efficiencies of the pulse-shape discrimination (PSD) technique and the triple-coincidence (TC) cut for the NC background. We find that the prospects for detecting the DSNB signal at JUNO are promising. For a reference DSNB flux model, the significance can reach the level of 3σ for around 3 years of data taking, and better than 5σ after 10 years. A non-observation would strongly improve the limits of the DSNB flux and exclude a significant region of the DSNB model space.

This paper is organized as follows. In section 2 we give a brief introduction of the JUNO detector. Then we present the DSNB signal prediction in section 3 and the background budget evaluations in section 4. Section 5 is devoted to the background suppression techniques, including the PSD and TC cuts. Finally, we present the sensitivity study of the DSNB signal in section 6 and conclude with a few remarks in section 7.

2 JUNO detector

The JUNO experiment is located at Jiangmen in Guangdong province, China at equal distance from the Taishan and Yangjiang nuclear power plants, with the primary goals of determining the neutrino mass ordering [16–18] and the precision measurement of oscillation parameters [19] with reactor antineutrinos, together with other physics program, including studies of neutrinos from the Sun [20], the planet Earth [21], the atmosphere [22], and the core collapse SNe [23] as well as the exploration of physics beyond the Standard Model [16].

JUNO is an underground LS detector of 20 kton with an overburden of around 700 meter of rock (1800 meter water equivalent) for shielding of the cosmic rays. This results in a muon rate of 0.004 Hz/m^2 and an average muon energy of 207 GeV at the detector location. The JUNO detector complex is composed of the Central Detector (CD), water buffer, and the veto detectors, which are illustrated in figure 1. From the inner to outer layers, the CD contains 20 kton LS filled in an acrylic shell with an inner diameter of 35.4 m. It is immersed in a cylindrical water pool with the diameter and height of both 43.5 m. There are 17,612 high-quantum-efficiency 20-inch photomultipliers (PMTs) closely packed around the LS sphere. Another 25,600 3-inch PMTs are installed in the gaps between the 20-inch PMTs to further improve the neutrino energy measurements. The water buffer is filled between the acrylic shell and PMTs supported with the stainless steel structure. The Veto System is designed to tag muons with high efficiency and precisely reconstruct their tracks for effective background reduction. The Veto System includes the water-Cherenkov detector surrounding the CD to shield the neutrons and the natural radioactivity from the rock and the Top Tracker. The water-Cherenkov detector contains 35 kton ultrapure water, which is supplied and maintained by a circulation system. The Cherenkov light is detected by 2400 20-inch

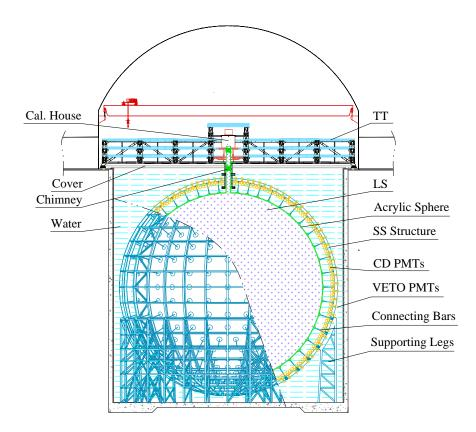


Figure 1. Schematic of the JUNO detector complex, which is composed of the Central Detector (CD), water buffer, and the veto detectors. See the text for more details.

PMTs. Its muon detection efficiency is expected to be greater than 99%. The Top Tracker is made from the reused plastic scintillator from the OPERA experiment. It covers half of the water pool on the top with a 3-layers configuration. Each detector module is read out at both ends by multi-anode PMTs.

3 DSNB signal prediction

The DSNB signal calculation depends on a variety of important ingredients [24–26]. The first one is the cosmological SN rate as a function of the progenitor mass and redshift, which is the link to the cosmic history of the star formation. The second ingredient is the average energy spectrum of SN neutrinos. According to the latest large-scale SN numerical simulation [25, 26], there are more astrophysical or physical effects which may alter the DSNB signals, including the fraction of failed black-hole-forming SNe [24, 25] and binary interactions [26]. In this paper we shall consider the contribution of the failed SNe, which will feature a hotter neutrino energy spectrum compared to the neutron-star-forming SNe (i.e., successful SNe), and they could represent a fraction of all the SNe ranging from around 20% to 40% [25].

The isotropic DSNB flux is obtained by an integration of the cosmic redshift z by

$$\frac{d\phi}{dE_{\nu}} = \int_0^{z_{\text{max}}} R_{\text{SN}}(z) \frac{dN\left(E_{\nu}'\right)}{dE_{\nu}'} (1+z) \left|\frac{cdt}{dz}\right| dz, \qquad (3.1)$$

where c is the speed of light, z_{max} is the maximal redshift boundary to be covered in the integration, $|dt/dz|^{-1} = H_0(1+z)[\Omega_{\Lambda} + \Omega_m(1+z)^3]^{\frac{1}{2}}$ includes the present-day Hubble con-

stant $(H_0 \simeq 67.4 \,\mathrm{km \cdot s^{-1} \cdot Mpc^{-1}} [27])$, the ratios of the energy density of matter and the cosmological constant $(\Omega_m \simeq 0.3 \text{ and } \Omega_\Lambda \simeq 0.7)$. Due to the redshift, a neutrino detected at the energy E_{ν} was emitted at a higher energy $E'_{\nu} = E_{\nu}(1+z)$.

In the DSNB flux, dN/dE_{ν} is the average SN neutrino spectrum, which has contributions from both successful and failed SNe:

$$\frac{dN(E_{\nu})}{dE_{\nu}} = (1 - f_{\rm BH})\frac{dN_{\rm SN}(E_{\nu})}{dE_{\nu}} + f_{\rm BH}\frac{dN_{\rm BH}(E_{\nu})}{dE_{\nu}},\tag{3.2}$$

where $f_{\rm BH}$ is the fraction of the failed SNe where we take a reference value of $f_{\rm BH} = 27\%$ [24] and scan a reasonable region from 0 to 40% for the sensitivity study.

The average energy spectrum for both successful and failed SNe is given as [24]

$$\frac{dN_{\nu}}{dE_{\nu}} = \frac{E_{\text{total}}}{\langle E_{\nu} \rangle^2} \frac{(1+\gamma_{\alpha})^{1+\gamma_{\alpha}}}{\Gamma(1+\gamma_{\alpha})} \left(\frac{E_{\nu}}{\langle E_{\nu} \rangle}\right)^{\gamma_{\alpha}} \exp\left(-(1+\gamma_{\alpha})\frac{E_{\nu}}{\langle E_{\nu} \rangle}\right),\tag{3.3}$$

where E_{total} is the total energy and the $\langle E_{\nu} \rangle$ is the average energy of the SN neutrinos, and the spectral index

$$\gamma_{\alpha} = \frac{\langle E_{\nu}^2 \rangle - 2 \langle E_{\nu} \rangle^2}{\langle E_{\nu} \rangle^2 - \langle E_{\nu}^2 \rangle} \,. \tag{3.4}$$

For the failed SNe, we follow the model described in ref. [24] and assume the model parameters of $E_{\text{total}} = 8.6 \times 10^{52}$ erg, $\langle E_{\nu} \rangle = 18.72$ MeV and $\langle E_{\nu}^2 \rangle = 470.76$ MeV². Meanwhile, for the successful SNe, we take the reference value of $E_{\text{total}} = 5.0 \times 10^{52}$ erg, $\gamma_{\alpha} = 3$ and $\langle E_{\nu} \rangle = 15$ MeV, but scan a range of $\langle E_{\nu} \rangle$ from 12 to 18 MeV in the sensitivity study. Notice that in general the failed SNe will have relatively larger average energies and thus hotter neutrino energy spectrum compared to the successful SNe.

 $R_{\rm SN}(z)$ is the SN rate at the redshift z, which can be derived from the star formation (SF) rate. $R_{\rm SF}$, which can be written as [28, 29]:

$$R_{\rm SN}(z) = R_{\rm SF}(z) \frac{\int_8^{125} \psi(M) dM}{\int_{0.1}^{125} M\psi(M) dM}, \qquad (3.5)$$

where M is the stellar mass in the unit of solar mass, [0.1, 125] and [8, 125] are the mass integration ranges of all the stars and those undergo core collapse SN explosions, respectively. $\psi(M) \propto M^{-2.35}$ is the initial mass function (IMF) [28]. In the current study, we employ the relative redshift dependence as

$$R_{\rm SF}(z) \propto \frac{(a+bz)h}{1+(z/c)^d},$$
 (3.6)

which is an empirical parametrization based on astrophysical observations, with the best fit values of a = 0.0170, b = 0.13, c = 3.3, d = 5.3 and h = 0.7 [29]. A reference value of the absolute present SN rate at z = 0 is taken as $R_{\rm SN}(0) = 1.0 \times 10^{-4} \, {\rm yr}^{-1} \, {\rm Mpc}^{-3}$ [11]. However, due to many astrophysical factors the SN rate is still uncertain, we take a wide range of $R_{\rm SN}(0)$ varying the reference value by a factor of two, i.e., $0.5 \times 10^{-4} \, {\rm yr}^{-1} \, {\rm Mpc}^{-3} \leq R_{\rm SN}(0) \leq 2.0 \times 10^{-4} \, {\rm yr}^{-1} \, {\rm Mpc}^{-3}$.

Finally, in order to calculate the observed DSNB energy spectrum at JUNO, we need to consider the IBD cross section, the target mass and detector response. We take the free proton number in the JUNO LS as 7.15×10^{31} kton⁻¹ [16], whose mass fraction is around 12%. The differential IBD cross section is taken from ref. [30], and an energy resolution of 3% is assumed [16].

4 Background evaluation

In this section, we turn to the background calculation relevant for the DSNB search at JUNO. First, there are two important IBD backgrounds from other $\overline{\nu}_e$ sources. In the vicinity of the low-energy part of the DSNB $\overline{\nu}_e$ spectrum, an irreducible background originates from $\overline{\nu}_e$'s emitted from nearby nuclear reactors, whose fluxes are highly suppressed above the neutrino energy of around $\mathcal{O}(10)$ MeV. The high-energy part of the indistinguishable background is composed of the IBD interactions of the atmospheric $\overline{\nu}_e$, which gradually increases as the neutrino energy grows. Therefore, the optimal energy window for the DSNB is between these two backgrounds.

Second, there are also non-IBD backgrounds from the cosmic muon spallation process. It can be well controlled by proper muon veto strategies. The fast neutron (FN) background is generated by muon spallation in the rock surrounding the detector. The event rate is higher at the surface of the CD, and can be effectively reduced by a fiducial volume cut. When energetic cosmic muons travel through the LS, they can interact with ¹²C nuclei and produce radioactive isotopes, among which the β -n decays of ⁹Li and ⁸He can mimic the $\bar{\nu}_e$ IBD reaction, which is called the ⁹Li/⁸He background.

Finally we have to face the non-IBD background induced by atmospheric neutrino interactions with the ¹²C nuclei. When high energy atmospheric neutrinos interact with the ¹²C nuclei via the charged-current (CC) or neutral-current (NC) interaction channel, copious neutrons, protons, γ 's and α 's are generated together with the associated leptons, where the interactions with one single neutron capture may contaminate the IBD signals. The CC background on ¹²C is usually accompanied by a high energy charged lepton, whose prompt energies are relatively higher and can be removed by a proper selection of the signal energy window. The most critical background is the NC background, which has been carefully studied in a general way in refs. [31, 32], and is estimated to be one order of magnitude higher than the typical DSNB signal.

4.1 Reactor $\overline{\nu}_e$

Reactor $\bar{\nu}_e$'s are emitted from the β -decays of neutron-rich fission fragments, mainly from four fission isotopes, ²³⁵U, ²³⁸U, ²³⁹Pu and ²⁴¹Pu. Here we consider eight reactors from the Yangjiang and Taishan nuclear power plants, with a total thermal power of 26.6 GW_{th}, and an average baseline of around 52.5 km. Contributions from other reactors are sub-dominant and neglected in the current study. Our calculation of the IBD rate and spectrum from reactor $\bar{\nu}_e$'s follows the description in ref. [16]. The IBD rate with the oscillation effect is expected at 1514.8 yr⁻¹kt⁻¹. The spectral shape is taken from the Huber-Muller model [33, 34], with the energy range up to 12 MeV. Since the yield and spectrum of high energy reactor $\bar{\nu}_e$'s are rather uncertain, we currently take the low energy threshold as 12 MeV and neglect the background from reactor $\bar{\nu}_e$'s. Lowering this threshold shows negligible effects on the DSNB sensitivity.

4.2 Atmospheric $\overline{\nu}_{e}$

Atmospheric $\overline{\nu}_e$'s below 100 MeV can also induce the IBD signals. The atmospheric neutrino flux at low energies has been calculated by several different groups from Battistoni et al. [35], Gaisser et al. [36] and Honda et al. [37] for the location of SK, showing significant model variations. A recent study calculated the new atmospheric neutrino flux from stopped muons in the Earth [38]. We employ a new calculation of low energy fluxes from the Honda group for

the JUNO site,¹ and assume a systematic uncertainty of 50% to cover the large flux variations for neutrino energies below 100 MeV. The rate and energy spectrum of the atmospheric neutrino induced IBD signal can be calculated in the same way as the DSNB and reactor $\overline{\nu}_e$'s.

4.3 Cosmogenic ⁹Li/⁸He

The cosmogenic production rates of ⁹Li and ⁸He have been measured in KamLAND [40] and Borexino [41]. The yield of the radioactive isotopes ⁹Li and ⁸He is proportional to $R_{\mu} \cdot E_{\mu}^{0.74}$ [42] where R_{μ} is the muon rate and E_{μ} is the average muon energy at the detector. The ⁹Li/⁸He yield is also related to the LS density and the average path length of muons in the LS. Our calculations of the ⁹Li and ⁸He yields are extrapolated from KamLAND for their muon rates, average muon energies, and the detector configurations, and the corresponding rates are 117 and 37 per day per 20 kton, respectively.

The ⁹Li/⁸He background stems from the β -n decays of the isotopes, where the half-lives of ⁹Li and ⁸He are 0.178 s and 0.119 s, and the branching ratios of their β -n decay mode are 51% and 16%, respectively. The total β -n decay rate is about 1200 yr⁻¹kt⁻¹. We take the prompt energy spectra of ⁹Li and ⁸He β -n decays from ref. [16], which have the Q values of 11.9 MeV and 8.6 MeV, respectively. Finally, we note that the ⁹Li/⁸He background can be effectively suppressed by muon veto strategies [18, 20]. In the end, taking into account all the above considerations, the ⁹Li/⁸He background is negligible above a prompt energy of 12 MeV.

4.4 Fast neutron

Muons passing through the JUNO LS or through the water buffer will be tagged with almost 100% and 99.8% efficiency [16] respectively. Neutrons associated with tagged muons can be rejected by muon veto with an efficiency of 100% and a livetime of 93.6% [18, 20]. Neutrons associated with untagged muons, which include muons only passing through surrounding rocks and corner clipping muons with the track length in water shorter than 0.5 m, might enter the LS and produce a prompt signal before being captured on the proton or carbon with a delayed signal. They contribute to the FN background.

We have performed a muon simulation with the JUNO simulation framework. In order to accelerate the simulating speed, we focus on untagged muons in the surrounding rocks and water pool and neglect the simulation of optical photons. Due to the specific geometry of the JUNO detector, most of the FN will be captured at the equator and upper regions of the LS. They can be effectively removed by a fiducial volume cut in terms of the vertical position Zand the horizontal distance to the detector centre r_{XY} . The spatial vertex distributions of the FN events are illustrated in the left panel of figure 2, where the grey and blue points refer to the FN events of the whole prompt energy range and within [12, 30] MeV respectively. We define two fiducial volume (FV) regions based on the values of Z and r_{XY} , where the first one (FV1), as shown in the left panel of figure 2, is defined with $R \equiv \sqrt{Z^2 + r_{XY}^2} < 16 \,\mathrm{m}$, and the other (FV2) refers to the region with R > 16 m and Z < 16 m, $r_{XY} < 16$ m. The right top panel of figure 2 illustrates the event rate of the FN background as a function of the Z and r_{XY} cut with the prompt energy of [12, 30] MeV, where the grey band is the statistical uncertainty of the simulated data. The corresponding target mass is shown in the right bottom panel of figure 2. Note that FV2 is designed to enlarge the effective target mass but still avoiding high FN rates. It will be shown in the next section that the efficiencies

¹The atmospheric neutrino fluxes at the JUNO site have been calcuated by the Honda group and made publicly available at ref. [39].

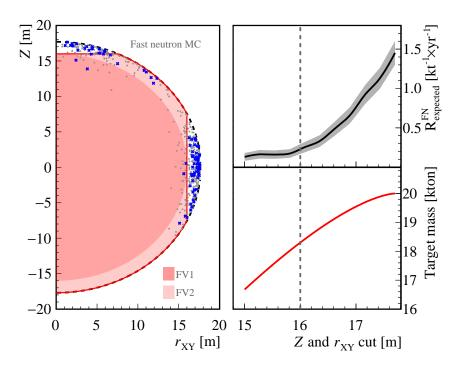


Figure 2. Left panel: spatial vertex distributions of the simulated FN background, where the dark and light pink colors represent the regions of FV1 and FV2 respectively, and the grey and blue points refer to the events in the whole prompt energy range and within [12, 30] MeV respectively. Right top panel: the event rate of FN background in terms of the Z and r_{XY} cut for the prompt energy of [12, 30] MeV, where the grey band refers to the statistical uncertainty. Right bottom panel: the target mass in terms of the Z and r_{XY} cut.

of the PSD and TC cuts are different for these two regions. Finally the energy spectrum of the FN background is taken as flat in the selected prompt energy window from 12 to 30 MeV according to the detector simulation outputs.

4.5 Atmospheric ν NC background

The atmospheric neutrino fluxes at JUNO for the neutrino energies from 100 MeV to 10^4 GeV have been calculated by the Honda group [39], where the flux uncertainty is less than 10% in the energy range of (1 - 10) GeV, but gradually increases for both lower and higher energies [43, 44]. For the DSNB analysis, we have performed a systematic study on the CC and NC backgrounds induced by atmospheric neutrino interactions on 12 C. The CC background is negligible for prompt energies below 100 MeV due to the suppression of neutron production. The general method of the NC background calculation has been carefully studied in ref. [31]. In this work the NC background with the JUNO software framework using full detector simulation has been accomplished to study properties of this important background.

Two widely-used neutrino generators GENIE [45] and NuWro [46]² are used to model the NC interaction between the atmospheric neutrinos and ¹²C, and TALYS [47] is employed to describe deexcitations of the final-state nuclei. Between the two steps, we include a statistical configuration model of ¹²C to determine the probability distribution of excited states in the final-state nuclei. Five typical neutrino interaction models have been selected to evaluate the systematic uncertainty of the model prediction, as shown in the left panel of figure 3, where

²Refer to the website https://nuwro.github.io/user-guide/ for further information.

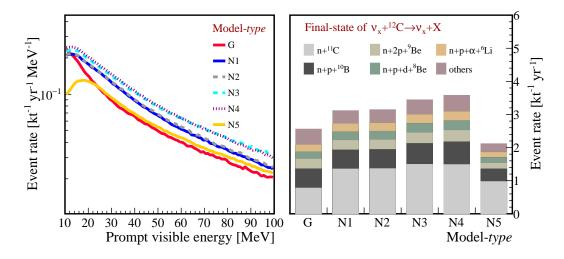


Figure 3. Left panel: event rates of the NC background as a function of the prompt energy using six different neutrino interaction models. Right panel: event rates of the NC background for specific channels with different final-state nuclei in the prompt energy range from 12 to 30 MeV.

the prompt energy is obtained with the JUNO detector simulation including the full chain of detector response. The first model (G) is from GENIE, and the other five (Ni with $i = 1, \dots, 5$) are different realization of NuWro with distinct nuclear models and input parameters. The event rates with different final state nuclei in the prompt energy range from 12 to 30 MeV are illustrated in the right panel of figure 3, where one can notice that the NC background with ¹¹C is the dominant NC background. By taking the average of six model calculations as the prediction, and the combination of the flux uncertainty and model variations as the total uncertainty, we arrive at (3.0 ± 0.5) kt⁻¹ yr⁻¹ for the NC background within the prompt energy range from 12 to 30 MeV.

To test the theoretical prediction and further reduce the uncertainty of the NC background, we can measure the NC background in situ with the JUNO detector. In the neutrino NC interactions, some of the final state nuclei, such as ¹¹C and ¹⁰C, may undergo delayed β decays, forming a distinct three-fold signature in the detector. The three-fold signature can be measured with reduced backgrounds and excellent accuracy is shown to be achievable using the JUNO simulation data. Then the two-fold NC background is converted from the three-fold signature measurement by using their correlated ratios of model predictions [32]. Therefore the NC background uncertainty from the *in situ* measurement is obtained with both the statistical and conversion uncertainties, where the conversion uncertainty is from the model variations of neutrino generators. The relative uncertainty of the NC background as a function of the detector exposure by using the *in situ* measurement is illustrated in figure 4, where the uncertainty can be decreased from 35% of one-year data to less than 15%after around ten years of running. The bands are obtained by assuming different levels of natural radioactivity and cosmogenic ¹¹C in the accidental background. The difference between GENIE and NuWro is mainly driven by the different branching ratios of the ¹¹C channel. In the following calculation, we take the NC background uncertainty as 35% for the first 3 years of data taking, and an uncertainty of 25% (15%) after three (nine) years.

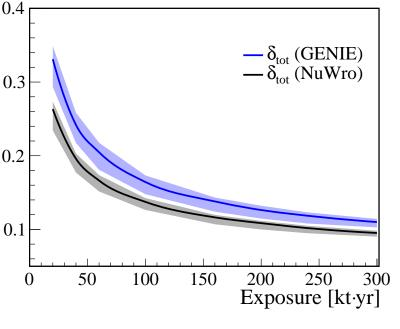


Figure 4. The relative uncertainty of the NC background as a function of the detector exposure by taking account of the envisaged *in situ* measurement at JUNO. The bands are obtained by assuming different levels of natural radioactivity and cosmogenic ¹¹C in the accidental background.

5 Background suppression

Relative uncertainty

In this section we discuss the background suppression strategies for the DSNB sensitivity study. Firstly, we follow the muon veto strategy as studied in ref. [18], where the efficiency of the live time can reach 93.6%. Secondly, since different types of particles depositing energies in LS will have distinct photon emission time profiles, the PSD technique will be powerful to distinguish the backgrounds with different profiles of time distributions. Here we present our detailed simulation on the PSD efficiency, and apply for the suppression of the FN and atmospheric ν NC backgrounds. Finally as mentioned before, the atmospheric ν NC background, which undergoes a β^+ decay with a lifetime of 20.39 min and a decay energy of 1.98 MeV. Therefore we make an additional TC cut to effectively reduce this category of the NC background.

5.1 PSD cut

In organic LS, the fluorescence time profile is characterized by typical decay time constants ranging from several *n*s to several hundred *n*s. The probability of photon emission as a function of time is described by the weighted sums of exponential functions of several components. The time profiles of different kinds of particles are featured by the distinct time constants and the corresponding weights, which are the foundation of the PSD technique. During the full detector simulation of the signal or background events, an optical photon starts from the emission time in LS, to the photon propagation before detected by one specific PMT, then it is converted to an electrical signal to be read out and reconstructed. The simulation is based on the JUNO offline framework, and includes a full chain of the event generator, detector simulation, electronics simulation, waveform reconstruction and event reconstruction. The reference DSNB flux model discussed in section 3, the NC background from the GENIE

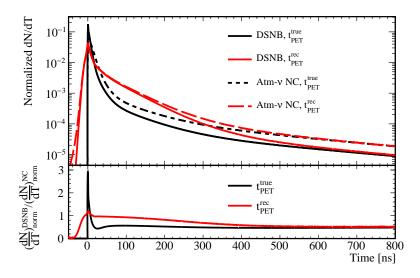


Figure 5. The averaged true (black) and reconstructed (red) profiles of the photon emission time (PET) are illustrated for both the DSNB signal (solid) and NC background (dashed). The upper panel is shown for the normalized time profiles and the lower panel for the relative ratios of the DSNB signal and NC background.

model and the FN background are used to simulate the data. The statistics of the simulation corresponds to around two million events of the signal and background to avoid any bias of the fluctuation. In figure 5 the averaged true (black) and reconstructed (red) profiles of the photon emission time (PET) for both the DSNB signal (solid) and NC background (dashed) are illustrated. The upper panel is shown for the normalized time profiles and the lower panel for the relative ratios of the DSNB signal and NC background. We note that the difference between the true and reconstructed profiles is pretty significant between around 50 and 300 ns, which is due to the time-of-flight smearing induced by multiple hits and total reflection. There are different methods to implement the PSD technique in LS detectors, including the tail-to-total ratio (TTR) method [48], the multivariate machine learning technique with the Boosted Decision Tree (BDT) option [49], and the advanced Neural Network (NN) method [50]. In the following, we would like to summarize the general properties of our simulation results on the PSD performance.

Firstly, due to the detector non-uniformity, the performance with the position dependent method is much better than the simple calculation applied to the whole detector. Secondly, since the prompt signal of the NC background contains not only the kinetic energies of nuclei, but also the deposited energies of possible deexcited γ 's, the BDT method utilizing both the tail and peak signatures surpasses the TTR method that employs the tail information. The DSNB signal efficiency in the BDT method can reach the level of around 80% while keeping the residual NC background (denoted as the background inefficiency) as low as 1%, which will be our baseline option for the sensitivity study. Finally the Scikit-learn toolkit [50] is used as an independent NN analysis. By using the same simulation as the BDT method, we show that the NN method can achieve consistent performance for the background suppression, demonstrating the reliability of the PSD efficiencies.

In figure 6, we illustrate the PSD efficiencies as the functions of the prompt energy by requiring the average background inefficiency as 1% with the BDT method. The left and right panels are for the signal efficiencies and background inefficiencies in the regions of FV1

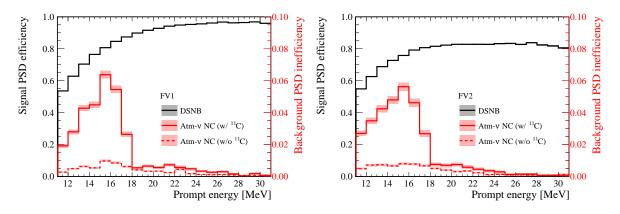


Figure 6. PSD efficiencies as functions of the prompt energy with the BDT method. The left and right panels are shown for the signal and background efficiencies in the regions of FV1 and FV2. The black solid lines are for the signal efficiency after the PSD cut, and the red lines are for the background inefficiencies of the atmospheric ν NC backgrounds with (solid) and without (dashed) ¹¹C. The shadowed bands are shown for the statistical uncertainty of simulated data samples.

and FV2 respectively. The black solid lines are for the signal efficiency after the PSD cut, and the red lines are for the background inefficiencies of the atmospheric ν NC backgrounds with (solid) and without (dashed) ¹¹C. The shadowed bands are shown for the statistical uncertainty of simulated data samples. Note that the choice of the 1% average background inefficiency has been optimized with higher signal-to-background ratio and better DSNB sensitivity.

From the figure, several comments can be provided as follows. Firstly, the PSD performance is detector position dependent, the average efficiencies for the DSNB signal are 84%and 77% in FV1 and FV2 respectively, where the energy dependence of the signal efficiencies and background inefficiencies is shown in the red and black curves of figure 6. Because of the detector non-uniformity, the total reflection in FV2 would affect the photon time profile and reduce the PSD performance. Secondly, the PSD efficiencies are particle-type and energy dependent. In figure 6 we observe that the inefficiencies for the NC background with 11 C are higher than those NC background without ¹¹C, in particular for the events with the prompt energy smaller than 18 MeV, where a sharp increase emerges for both FV1 and FV2 regions. The NC background with ¹¹C is pure neutrons with high energies, and the corresponding prompt energy includes both the elastically recoiled protons and other inelastic products from the neutron interactions with ¹²C. Below a threshold energy at around 18 MeV, the inelastic products are dominant by deexcited γ 's, and above the threshold the processes with heavy final-state particles become more effective, such as the proton, α , d, which are relatively easier to recognized in the LS time profile. For the NC background without ¹¹C, one can also look into the component of the prompt signal, which includes more heavy final-state particles than the NC background with ¹¹C, and thus results in better PSD background rejection power.

Finally we evaluate the associated systematic uncertainty of the PSD cut. Several event samples in future JUNO measurements could be used to directly measure the PSD efficiencies and/or indirectly as inputs of detector simulation tuning. The first candidate sample is the spallation neutrons, which have similar prompt energies as the DSNB observation window. The spallation neutrons with muons crossing the outer veto region but without track in the CD can be selected to form a control sample for the NC background. A detailed study corresponding to around 180 days of muon simulation data has been performed. The event rate of this control sample is around 2 per day in the DSNB search region from 12 to 30 MeV. Considering the average PSD inefficiency of 1% for the NC background, the statistical uncertainty of this selected sample is at the level of 30%, 20%, and 10% for 1 year, 3 years, and 9 years of data taking, respectively. Note that other control samples including neutron calibration source of the low energy region [51], samples of the muon capture and Michael electrons can also be used to control the systematic uncertainty of the PSD cut.

5.2 TC cut

The signature of the NC background with ¹¹C are three-fold, which typically consists of a prompt signal of the fast neutron recoil, a delayed signal of neutron capture on hydrogen, and an additional signal from beta decay of the unstable ¹¹C. To optimize the efficiency for the TC cut, we use the same simulation data as in the PSD study and we also consider the accidental coincidence of the muon-induced ¹¹C or natural radioactivity with a preceding IBD-like signal. By varying the time and distance between the third delayed signal and the first prompt one, we have obtained an optimal choice for the best sensitivity of the DSNB search, which corresponds to a TC inefficiency of 25.5% for the NC background with ¹¹C and an efficiency of 93.6% for all the other components. Notice that the optimal TC cut is stable for different detector exposures and the TC cut can only be applied in FV1 because of the rather high background level in FV2.

To summarize this section, in the following DSNB sensitivity study, we use the energy dependent PSD performance in FV1 and FV2 to suppress the NC background. By splitting the NC background into two categories with and without ¹¹C, one can also consider an additional TC cut to further suppress the NC background with ¹¹C in FV1. It is shown that the PSD performance of the FN background is the same as that of the NC background with ¹¹C. Finally, we remark that the model of LS scintillation time profiles in this work is particle-type dependent, and thus measurements with low energy events have been used for the DSNB energy range. However, the time profile model and resulting PSD performance may also be energy dependent. In this respect, the efficiencies of the DSNB signal and inefficiencies of the NC background might be revised. We defer this study to a future separated work.

6 Sensitivity

In this section we discuss the DSNB sensitivity at JUNO. To begin with, we provide a summary of the DSNB signal and background evaluations. The event rates of the signal and background for 10 years of data taking are given in table 1 and table 2 for the fiducial regions of FV1 and FV2 respectively, where we have assumed the black hole fraction of 0.27 and the present SN rate of $1.0 \times 10^{-4} \, \mathrm{yr}^{-1} \mathrm{Mpc}^{-3}$. The signal rates with different average energies of SN neutrinos are provided for the prompt energy within [12, 30] MeV, where both the lower and higher boundaries of the prompt energy range have been optimized with the DSNB discovery potential for the whole DSNB parameter space. The signal and background rates using the background reduction techniques of muon veto, the energy dependent PSD cut and the TC cut (only in FV1) are also shown in the tables. Meanwhile, the prompt energy spectra of the reference DSNB signal with $R_{\rm SN}(0) = 1.0 \times 10^{-4} \, \mathrm{yr}^{-1} \mathrm{Mpc}^{-3}$, $\langle E_{\nu} \rangle = 15 \, \mathrm{MeV}$, and $f_{\rm BH} = 0.27$ and all the backgrounds before (left) and after (right) the background reduction techniques are illustrated in figure 7. The upper and lower panels are shown for the regions of FV1 and FV2 respectively. We can notice that after the background suppression, the DSNB signal becomes visible in the prompt energy window between 12 to 30 \, \mathrm{MeV}.

Signal	$Rate[147 \ kt imes yr]$	$ate[147 \ kt \times yr]$ muon veto		PSD	TC cut	
$12\mathrm{MeV}$	16.2		15.2	12.9		12.1
$15\mathrm{MeV}$	20.8	93.6%	19.4	16.7	93.6%	15.6
$18\mathrm{MeV}$	25.2		23.6	20.4		19.1
$21\mathrm{MeV}$	29.0		27.2	23.7		22.1
Backgrounds						
Fast neutron	12.5		11.7	0.2		0.2
Atm- ν CC	2.0		1.9	1.6		1.5
Atm- ν NC without ¹¹ C	258.2		241.7	0.9		0.9
Atm- ν NC with ¹¹ C	186.7		174.8	3.6	25.5%	0.9
Total backgrounds	459.4		430.0	6.3		3.5

Table 1. Event rates of the DSNB signal and corresponding backgrounds in FV1 with the prompt energy in [12, 30] MeV. For the DSNB signal, we have assumed the black hole fraction of 0.27, the SN rate at z = 0 of $1.0 \times 10^{-4} \,\mathrm{yr}^{-1} \mathrm{Mpc}^{-3}$, and four different SN average energies of 12, 15, 18 and 21 MeV.

Signal	$Rate[36 \ kt \times yr]$	muon veto		PSD
$12\mathrm{MeV}$	3.9	93.6%	3.6	2.8
$15\mathrm{MeV}$	5.0		4.6	3.6
$18\mathrm{MeV}$	6.0		5.6	4.4
$21\mathrm{MeV}$	6.9		6.5	5.1
Backgrounds				
Fast neutron	31.2		29.2	0.5
Atm- ν CC	0.5		0.4	0.4
Atm- ν NC without ¹¹ C	62.5		58.5	0.2
Atm- ν NC with ¹¹ C	42.3		39.6	0.8
Total backgrounds	136.5		127.8	1.9

Table 2. The same as table 1 but for the region of FV2. Note that the PSD efficiencies are different and the TC cut is not applied for FV2.

In order to calculate the DSNB sensitivity, we employ the Poisson-type log-likelihood ratio (denoted as χ^2) as our test statistics:

$$\chi^{2}(\langle E_{\nu} \rangle, f_{\rm BH}, R_{\rm SN}(0)) = \sum_{i} -2\log\left[P\left(n_{i}, \Phi s_{i} + \sum_{j} f_{j} b_{j,i}\right)\right] + \sum_{j} \frac{(f_{j} - 1)^{2}}{\sigma_{j}^{2}}$$
(6.1)

where, P is the Poisson probability to obtain n_i events in the *i*-th bin based on the signal prediction s_i and background $b_{j,i}$ with j being the background index. Φ and f_j are the spectral normalization of the signal and backgrounds, respectively, where σ_j are the systematic uncertainties, which have been specified in the previous section. In this work, the Asimov data set is used to derive the median sensitivity. The DSNB discovery sensitivity (σ) is defined as square root of the difference between minimal values of χ^2 with ($\Phi = 1$) and without

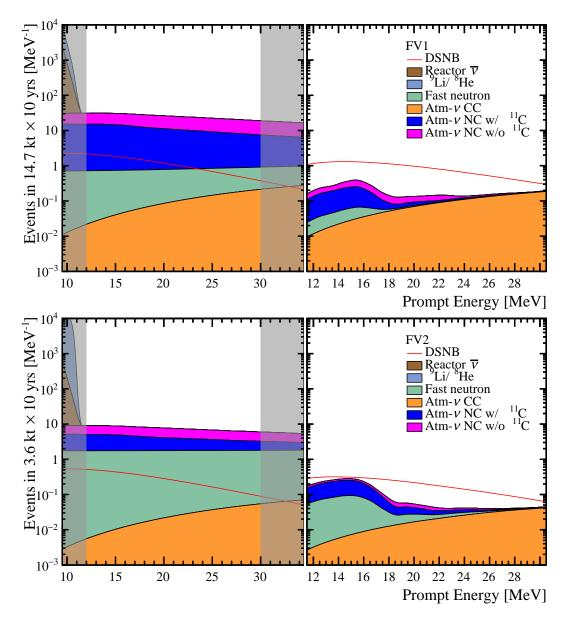


Figure 7. The prompt energy spectra of the reference DSNB signal with $R_{\rm SN}(0) = 1.0 \times 10^{-4} \, {\rm yr}^{-1} {\rm Mpc}^{-3}$, $\langle E_{\nu} \rangle = 15 \, {\rm MeV}$, and $f_{\rm BH} = 0.27$ versus all the backgrounds before (left) and after (right) the background reduction techniques. The upper and lower panels are shown for the regions of FV1 and FV2 respectively.

 $(\Phi = 0)$ the DSNB signal after marginalization of other parameters:

$$\sigma = \sqrt{\Delta \chi_{\min}^2} = \sqrt{|\chi_{\min}^2(\Phi = 0) - \chi_{\min}^2(\Phi = 1)|}$$
(6.2)

The discovery sensitivity is a function of the DSNB physical parameters, where we have taken as the SN rate, the SN average energy, and the black hole fraction.

In figure 8 we illustrate the DSNB discovery potential at JUNO as a function of the running time. The reference DSNB signal model is taken as $R_{\rm SN}(0) = 1.0 \times 10^{-4} \,\mathrm{yr}^{-1} \mathrm{Mpc}^{-3}$, $\langle E_{\nu} \rangle = 15 \,\mathrm{MeV}$, and $f_{\rm BH} = 0.27$, which is represented with black solid line in the left panel

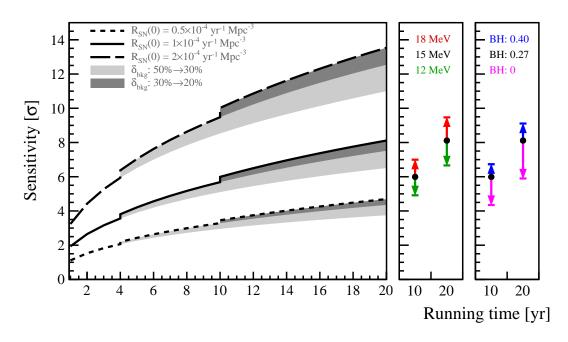


Figure 8. DSNB discovery potential (σ) at JUNO as a function of the running time. The reference DSNB signal model is represented with black solid line in the left panel and black circle points in the middle and right panels respectively. In the left panel, the model variations with represented SN rates from 0.5 to $2.0 \times 10^{-4} \text{yr}^{-1} \text{Mpc}^{-3}$ are adopted by using short dashed and long dashed lines respectively. The dark grey and grey regions are illustrated for different choices of the systematic uncertainty of the NC background. In the middle and right panels, the model variations for the SN average energy from 12 to 18 MeV (middle) and the black hole fraction from 0 to 0.40 (right) are illustrated for 10 and 20 years of data taking.

and black circle points in the middle and right panels respectively. In the left panel, the model variations with represented SN rates from 0.5 to $2.0 \times 10^{-4} \text{yr}^{-1} \text{Mpc}^{-3}$ are adopted by using short dashed and long dashed lines respectively. The dark grey and grey regions are illustrated for different choices of the systematic uncertainty of the NC background, which, by the quadratic combination of the uncertainties from the *in situ* measurement and the PSD cut, is taken as 50%, 30% and 20%, for 1-3 years, 4-9 years and 10-20 years of data taking, respectively. In the middle and right panels, the model variations for the SN average energy from 12 to 18 MeV (middle) and the black hole fraction from 0 to 0.40 (right) are illustrated for 10 and 20 years of data taking. From the figure we can conclude that, for the reference DSNB signal model, JUNO can achieve the sensitivity of 3σ for around 3 years of data taking and better than 5σ after ten years. The discovery potential will increase for higher SN rates, larger SN average energies, and greater black hole fraction, where even for the most pessimistic DSNB model, the sensitivity will arrive at the level of 3σ for 10 years of data taking.

To further illustrate the model dependence of the DSNB sensitivity, we illustrate in figure 9 the DSNB discovery potential as a function of model parameters for ten years of data taking, where the bottom left plot shows the plane of $(R_{\rm SN}(0), \langle E_{\nu} \rangle)$ with $f_{\rm BH} = 0.27$, the bottom right plot shows the plane of $(f_{\rm BH}, \langle E_{\nu} \rangle)$ with $R_{\rm SN}(0) = 1.0 \times 10^{-4} {\rm yr}^{-1} {\rm Mpc}^{-3}$ and the top left plot shows the plane of $(R_{\rm SN}(0), f_{\rm BH})$ plane with $\langle E_{\nu} \rangle = 15 {\rm MeV}$. These two-dimensional plots with two degrees of freedom are obtained after the marginalization of all the nuisance parameters. The blue, yellow and red curves stand for the 3σ , 4σ and 5σ confidence levels of the discovery potential respectively. The black stars of better than 5σ discovery

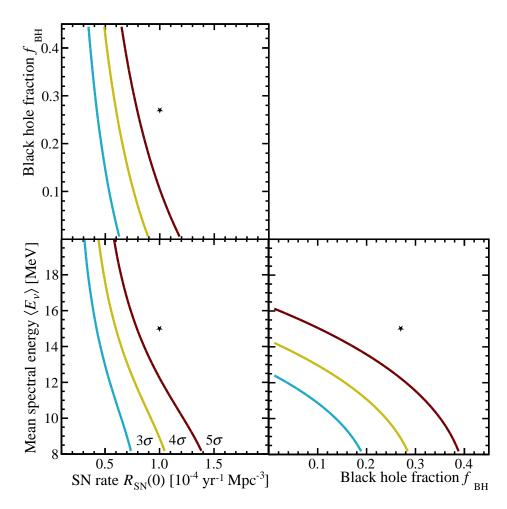


Figure 9. DSNB discovery potential (σ) at JUNO as a function of DSNB model parameters for ten years of data taking. The bottom left plot shows the plane of $(R_{\rm SN}(0), \langle E_{\nu} \rangle)$, with $f_{\rm BH} = 0.27$, the bottom right plot shows the plane of $(f_{\rm BH}, \langle E_{\nu} \rangle)$ with $R_{\rm SN}(0) = 1.0 \times 10^{-4} {\rm yr}^{-1} {\rm Mpc}^{-3}$ and the top left plot shows the plane of $(R_{\rm SN}(0), f_{\rm BH})$ plane with $\langle E_{\nu} \rangle = 15 {\rm MeV}$. The blue, yellow and red curves stand for 3σ , 4σ and 5σ confidence levels respectively. The black stars of better than 5σ discovery potential show the locations of the reference DSNB model.

potential show the locations of the reference DSNB signal model. Comparing to the results of JUNO (2015) in ref. [16], we can conclude that with the latest DSNB signal prediction, more realistic background evaluation and PSD efficiency optimization, and additional TC cut, even greater discovery potential can be obtained for the DSNB observation at JUNO.

If there is no positive DSNB detection, JUNO can also significantly improve the current best limits on the DSNB fluxes. Assuming the observation equals to the expected background, there are two different and complementary ways to report the exclusion limits.

The first method is to select a small energy window and directly derive the upper limit of the DSNB flux in this window using the rate counting method and the Feldman-Cousins statistics [52]. In figure 10, we derive the 90% confidence level upper limits on the DSNB fluxes for 18 equal energy bins from 12 to 30 MeV. The grey, red and blue bands with dashed lines are shown for the DSNB flux predictions with ($\langle E_{\nu} \rangle = 12$ MeV, $f_{\rm BH} = 0$), ($\langle E_{\nu} \rangle = 15$ MeV, $f_{\rm BH} = 0.27$) and ($\langle E_{\nu} \rangle = 18$ MeV, $f_{\rm BH} = 0.40$) respectively. The width

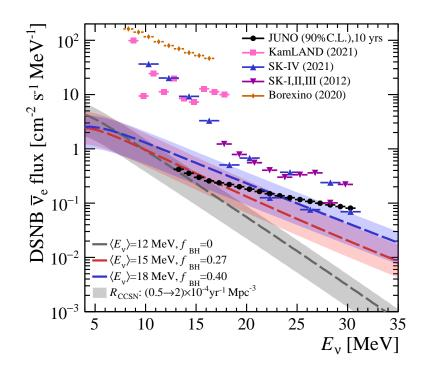


Figure 10. 90% confidence level upper limits on the DSNB fluxes for 18 equal neutrino energy bins from 12 to 30 MeV. The grey, red and blue bands with dashed lines are shown for the DSNB flux predictions with ($\langle E_{\nu} \rangle = 12$ MeV, $f_{\rm BH} = 0$), ($\langle E_{\nu} \rangle = 15$ MeV, $f_{\rm BH} = 0.27$) and ($\langle E_{\nu} \rangle = 18$ MeV, $f_{\rm BH} = 0.40$) respectively. The width of these three bands are taken with $R_{\rm SN}(0)$ ranging from 0.5 to $2.0 \times 10^{-4} \rm yr^{-1} Mpc^{-3}$. The red and blue triangle points are shown for the DSNB flux limits obtained from SK-I,II,III [6] and SK-IV [7] respectively. The pink square points are taken from the KamLAND detection limits [13]. The orange diamond points are shown for the limits from Borexino [15].

of these three bands are taken with $R_{\rm SN}(0)$ ranging from 0.5 to $2.0 \times 10^{-4} {\rm yr}^{-1} {\rm Mpc}^{-3}$. The red and blue triangle points are shown for the DSNB flux limits obtained from SK-I,II,IIII [6] and SK-IV [7] respectively. The pink square points are taken from the KamLAND detection limits [13]. The orange diamond points are shown for the limits from Borexino [15]. From the figure, we can observe that it is very promising for JUNO to reach the parameter space of the DSNB model in the whole neutrino energy range from 12 to 30 MeV. In the low energy part, it can improve the KamLAND and Borexino limits by around two orders of magnitude. Compared to the SK limit, the improvement is also significant, from one order of magnitude for low energy bins to around three times near the high energy boundary. It should be noted that the advantage of this method is totally model-independent and much conservative, where only the background budgets are required in the analysis.

Another complementary method of setting the upper limits is to assume a DSNB flux model and use the spectral analysis. To illustrate we simplify the DSNB flux model by fixing the parameter of $f_{\rm BH}$, and show in figure 11 the 90% confidence level upper limits on the DSNB signal in terms of the present SN rate $R_{\rm SN}(0)$ as a function of the average energy of SN neutrinos at JUNO. The solid red and blue lines are shown for the limits with $f_{\rm BH} = 0$ and running time of 3 years and 10 years, respectively. The dashed blue line is the limit with $f_{\rm BH} = 0.27$ and 10 years of data taking. The solid grey line is reproduced for the results of JUNO (2015) in ref. [16] and the dashed grey line is reproduced for the current best limit from SK [6, 8]. By using 3 years and 10 years of data taking, one can observe that JUNO

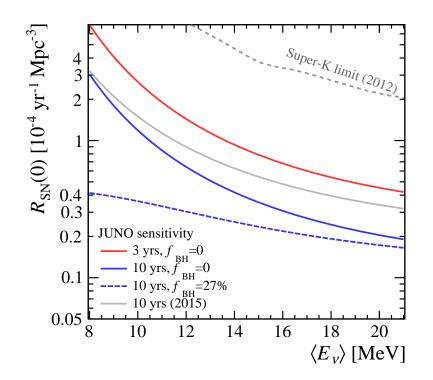


Figure 11. 90% confidence level upper limits on the DSNB signal in terms of the present SN rate $R_{\rm SN}(0)$ as a function of the average energy of SN neutrinos at JUNO. The solid red and blue lines are shown for the limits with $f_{\rm BH} = 0$ and running time of 3 years and 10 years, respectively. The dashed blue line is the limit with $f_{\rm BH} = 0.27$ and 10 years of data taking. The solid grey line is reproduced for the results of JUNO (2015) in ref. [16] and the dashed grey line is reproduced for the current best limit from SK [6, 8].

can significantly improve the current best limit [6, 8] by a factor of five and ten respectively. Compared to the results of JUNO (2015) in ref. [16], the total target mass of FV1 and FV2 is comparable to that of 17 kt, but the PSD efficiencies are improved from an energy independent value of 50% to the energy dependent efficiencies of around 80% in this work. Other updates include the efficiencies of muon veto and the TC cut which are both neglected in ref. [16]. Considering all these updates, the current work with $f_{\rm BH} = 0$ has improved the exclusion limit by 70% for large average energies and by 40% for the average energy at around 12 MeV. Meanwhile, by comparing the blue solid and dashed lines, we observe that the inclusion of the black hole forming SN with nonzero $f_{\rm BH}$ would further improve the exclusion limit, which is even more significant for smaller average energies of SN neutrinos.

7 Concluding remarks

Large LS detectors are one of the most powerful tools to detect the long-awaited DSNB signal. In this work, we have made a comprehensive study on the prospects for detecting the DSNB signal at JUNO using the IBD detection channel on free protons. We have employed the latest DSNB signal predictions based on sophisticated SN numerical simulation, and investigated in great detail the background evaluation and reduction techniques for the DSNB observation. We have stressed that the atmospheric ν induced NC background is the most critical background, and demonstrated the powerful PSD technique and excellent TC cut can effectively suppress the NC background and achieve promising discovery potential of the

DSNB signal. For the reference DSNB model, JUNO can reach the significance of 3σ for around 3 years of data taking, and better than 5σ after 10 years. Even for the pessimistic scenario with non-observation, JUNO would strongly improve the current best limits and exclude a significant region of the model parameter space.

JUNO will finish the detector construction and start the journey to the DSNB detection in 2023. Together with the existing water-Cherenkov detector SK-Gd, it stands for the pioneering efforts to first observe the DSNB signal in the next decade [53]. In the far future, in order to achieve the goal of doing neutrino astronomy and cosmology with the DSNB observation [54, 55], one would rely on high-statistics observation with future large-scale detectors, such as Hyper-Kamiokande [56], DUNE [57], LENA [58] and the water-based LS detector THEIA [59].

Acknowledgments

We are grateful for the ongoing cooperation from the China General Nuclear Power Group. This work was supported by the Chinese Academy of Sciences, the National Key R&D Program of China, the CAS Center for Excellence in Particle Physics, Wuyi University, and the Tsung-Dao Lee Institute of Shanghai Jiao Tong University in China, the Institut National de Physique Nucléaire et de Physique de Particules (IN2P3) in France, the Istituto Nazionale di Fisica Nucleare (INFN) in Italy, the Italian-Chinese collaborative research program MAECI-NSFC, the Fond de la Recherche Scientifique (F.R.S-FNRS) and FWO under the "Excellence of Science — EOS" in Belgium, the Conselho Nacional de Desenvolvimento Científico e Tecnològico in Brazil, the Agencia Nacional de Investigacion y Desarrollo and ANID — Millennium Science Initiative Program — ICN2019 044 in Chile, the Charles University Research Centre and the Ministry of Education, Youth, and Sports in Czech Republic, the Deutsche Forschungsgemeinschaft (DFG), the Helmholtz Association and its Recruitment Initiative, and the Cluster of Excellence PRISMA+ in Germany, the Joint Institute of Nuclear Research (JINR) and Lomonosov Moscow State University in Russia, the joint Russian Science Foundation (RSF) and National Natural Science Foundation of China (NSFC) research program, the MOST and MOE in Taiwan, the Chulalongkorn University and Suranaree University of Technology in Thailand, University of California at Irvine and the National Science Foundation in U.S.A.

References

- K. Rozwadowska, F. Vissani and E. Cappellaro, On the rate of core collapse supernovae in the milky way, New Astron. 83 (2021) 101498 [arXiv:2009.03438] [INSPIRE].
- [2] S. Ando and K. Sato, Relic neutrino background from cosmological supernovae, New J. Phys. 6 (2004) 170 [astro-ph/0410061] [INSPIRE].
- [3] J.F. Beacom, The diffuse supernova neutrino background, Ann. Rev. Nucl. Part. Sci. 60 (2010)
 439 [arXiv:1004.3311] [INSPIRE].
- [4] C. Lunardini, Diffuse supernova neutrinos at underground laboratories, Astropart. Phys. 79 (2016) 49 [arXiv:1007.3252] [INSPIRE].
- [5] SUPER-KAMIOKANDE collaboration, Search for supernova relic neutrinos at Super-Kamiokande, Phys. Rev. Lett. 90 (2003) 061101 [hep-ex/0209028] [INSPIRE].
- [6] SUPER-KAMIOKANDE collaboration, Supernova relic neutrino search at Super-Kamiokande, Phys. Rev. D 85 (2012) 052007 [arXiv:1111.5031] [INSPIRE].

- [7] SUPER-KAMIOKANDE collaboration, Diffuse supernova neutrino background search at Super-Kamiokande, Phys. Rev. D 104 (2021) 122002 [arXiv:2109.11174] [INSPIRE].
- [8] SUPER-KAMIOKANDE collaboration, Supernova relic neutrino search with neutron tagging at Super-Kamiokande-IV, Astropart. Phys. 60 (2015) 41 [arXiv:1311.3738] [INSPIRE].
- [9] J.F. Beacom and M.R. Vagins, *GADZOOKS! Anti-neutrino spectroscopy with large water Cherenkov detectors*, *Phys. Rev. Lett.* **93** (2004) 171101 [hep-ph/0309300] [INSPIRE].
- [10] SUPER-KAMIOKANDE collaboration, First study of neutron tagging with a water Cherenkov detector, Astropart. Phys. 31 (2009) 320 [arXiv:0811.0735] [INSPIRE].
- [11] S. Horiuchi, J.F. Beacom and E. Dwek, The diffuse supernova neutrino background is detectable in Super-Kamiokande, Phys. Rev. D 79 (2009) 083013 [arXiv:0812.3157] [INSPIRE].
- [12] SUPER-KAMIOKANDE collaboration, The SuperK-gadolinium project, PoS EPS-HEP2017 (2018) 118 [INSPIRE].
- [13] KAMLAND collaboration, Limits on astrophysical antineutrinos with the KamLAND experiment, Astrophys. J. **925** (2022) 14 [arXiv:2108.08527] [INSPIRE].
- [14] KAMLAND collaboration, A study of extraterrestrial antineutrino sources with the KamLAND detector, Astrophys. J. 745 (2012) 193 [arXiv:1105.3516] [INSPIRE].
- [15] BOREXINO collaboration, Search for low-energy neutrinos from astrophysical sources with Borexino, Astropart. Phys. 125 (2021) 102509 [arXiv:1909.02422] [INSPIRE].
- [16] JUNO collaboration, Neutrino physics with JUNO, J. Phys. G 43 (2016) 030401 [arXiv:1507.05613] [INSPIRE].
- [17] Y.-F. Li, J. Cao, Y. Wang and L. Zhan, Unambiguous determination of the neutrino mass hierarchy using reactor neutrinos, Phys. Rev. D 88 (2013) 013008 [arXiv:1303.6733]
 [INSPIRE].
- [18] JUNO collaboration, JUNO physics and detector, Prog. Part. Nucl. Phys. 123 (2022) 103927 [arXiv:2104.02565] [INSPIRE].
- [19] JUNO collaboration, Sub-percent precision measurement of neutrino oscillation parameters with JUNO, Chin. Phys. C 46 (2022) 123001 [arXiv:2204.13249] [INSPIRE].
- [20] JUNO collaboration, Feasibility and physics potential of detecting ⁸B solar neutrinos at JUNO, Chin. Phys. C 45 (2021) 023004 [arXiv:2006.11760] [INSPIRE].
- [21] R. Han, Y.-F. Li, L. Zhan, W.F. McDonough, J. Cao and L. Ludhova, Potential of geo-neutrino measurements at JUNO, Chin. Phys. C 40 (2016) 033003 [arXiv:1510.01523] [INSPIRE].
- [22] JUNO collaboration, JUNO sensitivity to low energy atmospheric neutrino spectra, Eur. Phys. J. C 81 (2021) 10 [arXiv:2103.09908] [INSPIRE].
- [23] J.-S. Lu, Y.-F. Li and S. Zhou, Getting the most from the detection of galactic supernova neutrinos in future large liquid-scintillator detectors, Phys. Rev. D 94 (2016) 023006 [arXiv:1605.07803] [INSPIRE].
- [24] A. Priya and C. Lunardini, Diffuse neutrinos from luminous and dark supernovae: prospects for upcoming detectors at the O(10) kt scale, JCAP 11 (2017) 031 [arXiv:1705.02122] [INSPIRE].
- [25] D. Kresse, T. Ertl and H.-T. Janka, Stellar collapse diversity and the diffuse supernova neutrino background, Astrophys. J. 909 (2021) 169 [arXiv:2010.04728] [INSPIRE].
- [26] S. Horiuchi, T. Kinugawa, T. Takiwaki, K. Takahashi and K. Kotake, Impact of binary interactions on the diffuse supernova neutrino background, Phys. Rev. D 103 (2021) 043003 [arXiv:2012.08524] [INSPIRE].
- [27] PARTICLE DATA GROUP collaboration, *Review of particle physics*, *PTEP* **2020** (2020) 083C01 [INSPIRE].

- [28] E.E. Salpeter, The luminosity function and stellar evolution, Astrophys. J. **121** (1955) 161 [INSPIRE].
- [29] A.M. Hopkins and J.F. Beacom, On the normalisation of the cosmic star formation history, Astrophys. J. 651 (2006) 142 [astro-ph/0601463] [INSPIRE].
- [30] A. Strumia and F. Vissani, *Precise quasielastic neutrino/nucleon cross-section*, *Phys. Lett. B* 564 (2003) 42 [astro-ph/0302055] [INSPIRE].
- [31] J. Cheng, Y.-F. Li, L.-J. Wen and S. Zhou, Neutral-current background induced by atmospheric neutrinos at large liquid-scintillator detectors. I. Model predictions, Phys. Rev. D 103 (2021) 053001 [arXiv:2008.04633] [INSPIRE].
- [32] J. Cheng, Y.-F. Li, H.-Q. Lu and L.-J. Wen, Neutral-current background induced by atmospheric neutrinos at large liquid-scintillator detectors. II. Methodology for in situ measurements, Phys. Rev. D 103 (2021) 053002 [arXiv:2009.04085] [INSPIRE].
- [33] T.A. Mueller et al., Improved predictions of reactor antineutrino spectra, Phys. Rev. C 83 (2011) 054615 [arXiv:1101.2663] [INSPIRE].
- [34] P. Huber, On the determination of anti-neutrino spectra from nuclear reactors, Phys. Rev. C 84 (2011) 024617 [Erratum ibid. 85 (2012) 029901] [arXiv:1106.0687] [INSPIRE].
- [35] G. Battistoni, A. Ferrari, T. Montaruli and P.R. Sala, *The atmospheric neutrino flux below* 100 MeV: the FLUKA results, Astropart. Phys. 23 (2005) 526 [INSPIRE].
- [36] T.K. Gaisser, T. Stanev and G. Barr, Cosmic ray neutrinos in the atmosphere, Phys. Rev. D 38 (1988) 85 [INSPIRE].
- [37] M. Honda, K. Kasahara, K. Hidaka and S. Midorikawa, Atmospheric neutrino fluxes, Phys. Lett. B 248 (1990) 193 [INSPIRE].
- [38] W.-L. Guo, Low energy neutrinos from stopped muons in the earth, Phys. Rev. D 99 (2019) 073007 [arXiv:1812.04378] [INSPIRE].
- [39] HKKM's atmospheric neutrino flux webpage, http://www.icrr.u-tokyo.ac.jp/~mhonda.
- [40] KAMLAND collaboration, Production of radioactive isotopes through cosmic muon spallation in KamLAND, Phys. Rev. C 81 (2010) 025807 [arXiv:0907.0066] [INSPIRE].
- [41] BOREXINO collaboration, Cosmogenic backgrounds in Borexino at 3800 m water-equivalent depth, JCAP 08 (2013) 049 [arXiv:1304.7381] [INSPIRE].
- [42] Y.F. Wang, V. Balic, G. Gratta, A. Fasso, S. Roesler and A. Ferrari, Predicting neutron production from cosmic ray muons, Phys. Rev. D 64 (2001) 013012 [hep-ex/0101049] [INSPIRE].
- [43] M. Honda, M. Sajjad Athar, T. Kajita, K. Kasahara and S. Midorikawa, Atmospheric neutrino flux calculation using the NRLMSISE-00 atmospheric model, Phys. Rev. D 92 (2015) 023004 [arXiv:1502.03916] [INSPIRE].
- [44] M. Honda, M. Sajjad Athar, T. Kajita, K. Kasahara and S. Midorikawa, Reduction of the uncertainty in the atmospheric neutrino flux prediction below 1 GeV using accurately measured atmospheric muon flux, Phys. Rev. D 100 (2019) 123022 [arXiv:1908.08765] [INSPIRE].
- [45] C. Andreopoulos et al., The GENIE neutrino Monte Carlo generator, Nucl. Instrum. Meth. A 614 (2010) 87 [arXiv:0905.2517] [INSPIRE].
- [46] T. Golan, J. Sobczyk and J. Żmuda, NuWro: the Wrocław Monte Carlo generator of neutrino interactions, Nucl. Phys. B Proc. Suppl. 229-232 (2012) 499.
- [47] A.J. Koning, S. Hilaire and M.C. Duijvestijn, TALYS: comprehensive nuclear reaction modeling, AIP Conf. Proc. 769 (2005) 1154 [INSPIRE].

- [48] R. Möllenberg et al., Detecting the diffuse supernova neutrino background with LENA, Phys. Rev. D 91 (2015) 032005 [arXiv:1409.2240] [INSPIRE].
- [49] A. Hocker et al., TMVA toolkit for multivariate data analysis, physics/0703039 [INSPIRE].
- [50] F. Pedregosa et al., Scikit-learn: machine learning in Python, J. Machine Learning Res. 12 (2011) 2825 [arXiv:1201.0490] [INSPIRE].
- [51] JUNO collaboration, Calibration strategy of the JUNO experiment, JHEP **03** (2021) 004 [arXiv:2011.06405] [INSPIRE].
- [52] G.J. Feldman and R.D. Cousins, A unified approach to the classical statistical analysis of small signals, Phys. Rev. D 57 (1998) 3873 [physics/9711021] [INSPIRE].
- [53] Y.-F. Li, M. Vagins and M. Wurm, Prospects for the detection of the diffuse supernova neutrino background with the experiments SK-Gd and JUNO, Universe 8 (2022) 181 [arXiv:2201.12920] [INSPIRE].
- [54] K. Møller, A.M. Suliga, I. Tamborra and P.B. Denton, Measuring the supernova unknowns at the next-generation neutrino telescopes through the diffuse neutrino background, JCAP 05 (2018) 066 [arXiv:1804.03157] [INSPIRE].
- [55] A. De Gouvêa, I. Martinez-Soler, Y.F. Perez-Gonzalez and M. Sen, Fundamental physics with the diffuse supernova background neutrinos, Phys. Rev. D 102 (2020) 123012 [arXiv:2007.13748] [INSPIRE].
- [56] HYPER-KAMIOKANDE collaboration, *Hyper-Kamiokande design report*, arXiv:1805.04163 [INSPIRE].
- [57] DUNE collaboration, Deep Underground Neutrino Experiment (DUNE), far detector technical design report, volume II: DUNE physics, arXiv:2002.03005 [INSPIRE].
- [58] LENA collaboration, The next-generation liquid-scintillator neutrino observatory LENA, Astropart. Phys. 35 (2012) 685 [arXiv:1104.5620] [INSPIRE].
- [59] THEIA collaboration, THEIA: an advanced optical neutrino detector, Eur. Phys. J. C 80 (2020) 416 [arXiv:1911.03501] [INSPIRE].

The JUNO collaboration

Angel Abusleme^{6,5}, Thomas Adam⁴⁶, Shakeel Ahmad⁶⁷, Rizwan Ahmed⁶⁷, Sebastiano Aiello⁵⁶, Muhammad Akram⁶⁷, Fengpeng An³⁰, Qi An²³, Giuseppe Andronico⁵⁶, Nikolay Anfimov⁶⁸, Vito Antonelli⁵⁸, Tatiana Antoshkina⁶⁸, Burin Asavapibhop⁷², João Pedro Athayde Marcondes de André⁴⁶, Didier Auguste⁴⁴, Nikita Balashov⁶⁸, Wander Baldini⁵⁷, Andrea Barresi⁵⁹, Davide Basilico⁵⁸, Eric Baussan⁴⁶, Marco Bellato⁶¹, Antonio Bergnoli⁶¹, Thilo Birkenfeld⁴⁹, Sylvie Blin⁴⁴, David Blum⁵⁵, Simon Blyth¹¹, Anastasia Bolshakova⁶⁸, Mathieu Bongrand⁴⁸, Clément Bordereau^{45,41}, Dominique Breton⁴⁴, Augusto Brigatti⁵⁸, Riccardo Brugnera⁶², Riccardo Bruno⁵⁶, Antonio Budano⁶⁵, Mario Buscemi⁵⁶, Jose Busto⁴⁷, Ilya Butorov⁶⁸, Anatael Cabrera⁴⁴, Barbara Caccianiga⁵⁸, Hao Cai³⁵, Xiao Cai¹¹, Yanke Cai¹¹, Zhiyan Cai¹¹, Riccardo Callegari⁶², Antonio Cammi⁶⁰, Agustin Campeny⁶, Chuanya Cao¹¹, Guofu Cao¹¹, Jun Cao¹¹, Rossella Caruso⁵⁶, Cédric Cerna⁴⁵, Jinfan Chang¹¹, Yun Chang⁴⁰, Pingping Chen¹⁹, Po-An Chen⁴¹, Shaomin Chen¹⁴, Xurong Chen²⁷, Yi-Wen Chen³⁹, Yixue Chen¹², Yu Chen²¹, Zhang Chen¹¹, Jie Cheng¹², Yaping Cheng⁸, Alexey Chetverikov⁶⁸, Davide Chiesa⁵⁹, Pietro Chimenti³, Artem Chukanov⁶⁸, Gérard Claverie⁴⁵, Catia Clementi⁶³, Barbara Clerbaux², Selma Conforti Di Lorenzo⁴⁵, Daniele Corti⁶¹, Flavio Dal Corso⁶¹, Olivia Dalager⁷⁵, Christophe De La Taille⁴⁵, Zhi Deng¹⁴, Ziyan Deng¹¹, Wilfried Depnering⁵², Marco Diaz⁶, Xuefeng Ding⁵⁸, Yayun Ding¹¹, Bayu Dirgantara⁷⁴, Sergey Dmitrievsky⁶⁸, Tadeas Dohnal⁴², Dmitry Dolzhikov⁶⁸, Georgy Donchenko⁷⁰, Jianmeng Dong¹⁴, Evgeny Doroshkevich⁶⁹, Marcos Dracos⁴⁶, Frédéric Druillole⁴⁵, Ran Du¹¹, Shuxian Du³⁸, Stefano Dusini⁶¹, Martin Dvorak⁴², Timo Enqvist⁴³, Heike Enzmann⁵², Andrea Fabbri⁶⁵, Donghua Fan²⁵, Lei Fan¹¹, Jian Fang¹¹, Wenxing Fang¹¹, Marco Fargetta⁵⁶, Dmitry Fedoseev⁶⁸, Li-Cheng Feng³⁹, Qichun Feng²², Richard Ford⁵⁸, Amélie Fournier⁴⁵, Haonan Gan³³, Feng Gao⁴⁹, Alberto Garfagnini⁶², Arsenii Gavrikov⁶⁸, Marco Giammarchi⁵⁸, Agnese Giaz⁶², Nunzio Giudice⁵⁶, Maxim Gonchar⁶⁸, Guanghua Gong¹⁴, Hui Gong¹⁴, Yuri Gornushkin⁶⁸, Alexandre Göttel^{51,49}, Marco Grassi⁶², Vasily Gromov⁶⁸, Minghao Gu¹¹, Xiaofei Gu³⁸, Yu Gu²⁰, Mengyun Guan¹¹, Nunzio Guardone⁵⁶, Maria Gul⁶⁷, Cong Guo¹¹, Jingyuan Guo²¹, Wanlei Guo¹¹, Xinheng Guo⁹, Yuhang Guo³⁶, Paul Hackspacher⁵², Caren Hagner⁵⁰, Ran Han⁸, Yang Han²¹, Muhammad Sohaib Hassan⁶⁷. Miao He¹¹, Wei He¹¹, Tobias Heinz⁵⁵, Patrick Hellmuth⁴⁵, Yuekun Heng¹¹, Rafael Herrera⁶, YuenKeung Hor²¹, Shaojing Hou¹¹, Yee Hsiung⁴¹, Bei-Zhen Hu⁴¹, Hang Hu²¹, Jianrun Hu¹¹, Jun Hu¹¹, Shouyang Hu¹⁰, Tao Hu¹¹, Zhuojun Hu²¹, Chunhao Huang²¹, Guihong Huang²⁵, Hanxiong Huang¹⁰, Wenhao Huang²⁶, Xin Huang¹¹, Xingtao Huang²⁶, Yongbo Huang²⁹, Jiaqi Hui³¹, Lei Huo²², Wenju Huo²³, Cédric Huss⁴⁵, Safeer Hussain⁶⁷, Ara Ioannisian¹, Roberto Isocrate⁶¹, Beatrice Jelmini⁶², Kuo-Lun Jen³⁹, Ignacio Jeria⁶, Xiaolu Ji¹¹, Xingzhao Ji²¹, Huihui Jia³⁴, Junji Jia³⁵, Siyu Jian¹⁰, Di Jiang²³, Wei Jiang¹¹, Xiaoshan Jiang¹¹, Ruyi Jin¹¹, Xiaoping Jing¹¹, Cécile Jollet⁴⁵, Jari Joutsenvaara⁴³, Sirichok Jungthawan⁷⁴, Leonidas Kalousis⁴⁶, Philipp Kampmann^{54,51}, Li Kang¹⁹, Rebin Karaparambil⁴⁸, Narine Kazarian¹, Amina Khatun⁷¹, Khanchai Khosonthongkee⁷⁴, Denis Korablev⁶⁸, Konstantin Kouzakov⁷⁰, Alexey Krasnoperov⁶⁸, Nikolay Kutovskiy⁶⁸, Pasi Kuusiniemi⁴³, Tobias Lachenmaier⁵⁵, Cecilia Landini⁵⁸, Sébastien Leblanc⁴⁵, Victor Lebrin⁴⁸, Frederic Lefevre⁴⁸, Ruiting Lei¹⁹, Rupert Leitner⁴², Jason Leung³⁹, Demin Li³⁸, Fei Li¹¹, Fule Li¹⁴, Gaosong Li¹¹, Haitao Li²¹, Huiling Li¹¹, Jiaqi Li²¹, Mengzhao Li¹¹, Min Li¹², Nan Li¹¹, Nan Li¹⁷, Qingjiang Li¹⁷, Ruhui Li¹¹, Shanfeng Li¹⁹, Tao Li²¹, Weidong Li^{11,15}, Weiguo Li¹¹, Xiaomei Li¹⁰, Xiaonan Li¹¹, Xinglong Li¹⁰, Yi Li¹⁹, Yufeng Li¹¹, Zepeng Li¹¹, Zhaohan Li¹¹, Zhibing Li²¹, Ziyuan Li²¹, Hao Liang¹⁰, Hao Liang²³, Jiajun Liao²¹, Ayut Limphirat⁷⁴, Sukit Limpijumnong⁷⁴, Guey-Lin Lin²⁹, Hao Liang²⁹, Jiajun Liao²¹, Ivano Lippi⁶¹, Fang Liu¹², Haidong Liu³⁸, Hongbang Liu²⁹, Hongjuan Liu²⁴, Hongtao Liu²¹, Hui Liu²⁰, Jianglai Liu^{31,32}, Jinchang Liu¹¹, Min Liu²⁴, Qian Liu¹⁵, Qin Liu²³, Runxuan Liu^{51,49}, Shuangyu Liu¹¹, Shubin Liu²³, Shulin Liu¹¹, Xiaowei Liu²¹, Xiwen Liu²⁹, Yan Liu¹¹, Yunzhe Liu¹¹, Alexey Lokhov^{70,69}, Paolo Lombardi⁵⁸, Claudio Lombardo⁵⁶, Kai Loo⁵², Chuan Lu³³, Haoqi Lu¹¹, Jinghin Lu¹⁶, Lunguang Lu¹¹, Chuning Lu³⁸, Yiang Lu¹¹, Due to Lu¹¹, Lu¹¹, Chuning Lu³⁸, Kiang Lu¹¹, Chuning Lu³⁸, Kiang Lu¹¹, Chuning Lu³⁸, Kiang Lu¹¹, Lu¹¹, Lu¹¹, Lu¹¹, Lu¹¹, Chuning Lu³⁸, Kiang Lu³⁸, Kian Jingbin Lu¹⁶, Junguang Lu¹¹, Shuxiang Lu³⁸, Xiaoxu Lu¹¹, Bayarto Lubsandorzhiev⁶⁹, Sultim Lubsandorzhiev⁶⁹, Livia Ludhova^{51,49}, Arslan Lukanov⁶⁹, Fengjiao Luo²⁴, Guang Luo²¹, Pengwei Luo²¹, Shu Luo³⁷, Wuming Luo¹¹, Xiaojie Luo¹¹, Vladimir Lyashuk⁶⁹, Bangzheng Ma²⁶,

Qiumei Ma¹¹, Si Ma¹¹, Xiaoyan Ma¹¹, Xubo Ma¹², Jihane Maalmi⁴⁴, Yury Malyshkin⁶⁸, Roberto Carlos Mandujano⁷⁵, Fabio Mantovani⁵⁷, Francesco Manzali⁶², Xin Mao⁸, Yajun Mao¹³, Stefano M. Mari⁶⁵, Filippo Marini⁶², Sadia Marium⁶⁷, Cristina Martellini⁶⁵, Gisele Martin-Chassard⁴⁴, Agnese Martini⁶⁴, Matthias Mayer⁵³, Davit Mayilyan¹, Ints Mednieks⁶⁶, Yue Meng³¹, Anselmo Meregaglia⁴⁵, Emanuela Meroni⁵⁸, David Meyhöfer⁵⁰, Mauro Mezzetto⁶¹, Jonathan Miller⁷, Lino Miramonti⁵⁸, Paolo Montini⁶⁵, Michele Montuschi⁵⁷, Axel Müller⁵⁵, Massimiliano Nastasi⁵⁹, Dmitry V. Naumov⁶⁸, Elena Naumova⁶⁸, Diana Navas-Nicolas⁴⁴, Igor Nemchenok⁶⁸, Minh Thuan Nguyen Thi³⁹, Feipeng Ning¹¹, Zhe Ning¹¹, Hiroshi Nunokawa⁴, Lothar Oberauer⁵³, Juan Pedro Ochoa-Ricoux^{75,6,5}, Alexander Olshevskiy⁶⁸, Domizia Orestano⁶⁵, Fausto Ortica⁶³, Rainer Othegraven⁵², Alessandro Paoloni⁶⁴, Sergio Parmeggiano⁵⁸, Yatian Pei¹¹, Nicomede Pelliccia⁶³, Anguo Peng²⁴, Haiping Peng²³, Frédéric Perrot⁴⁵, Pierre-Alexandre Petitjean², Fabrizio Petrucci⁶⁵, Oliver Pilarczyk⁵², Luis Felipe Piñeres Rico⁴⁶, Artyom Popov⁷⁰, Pascal Poussot⁴⁶, Wathan Pratumwan⁷⁴, Ezio Previtali⁵⁹, Fazhi Qi¹¹, Ming Qi²⁸, Sen Qian¹¹, Xiaohui Qian¹¹, Zhen Qian²¹, Hao Qiao¹³, Zhonghua Qin¹¹, Shoukang Qiu²⁴, Muhammad Usman Rajput⁶⁷, Gioacchino Ranucci⁵⁸, Neill Raper²¹, Alessandra Re⁵⁸, Henning Rebber⁵⁰, Abdel Rebii⁴⁵, Bin Ren¹⁹, Jie Ren¹⁰, Barbara Ricci⁵⁷, Mariam Rifai^{51,49}, Mathieu Roche⁴⁵, Narongkiat Rodphai⁷², Aldo Romani⁶³, Bedřich Roskovec⁴², Xiangdong Ruan²⁹, Xichao Ruan¹⁰, Saroj Rujirawat⁷⁴, Arseniy Rybnikov⁶⁸, Andrey Sadovsky⁶⁸, Paolo Saggese⁵⁸, Simone Sanfilippo⁶⁵, Anut Sangka⁷³, Nuanwan Sanguansak⁷⁴, Utane Sawangwit⁷³, Julia Sawatzki⁵³, Fatma Sawy⁶², Michaela Schever^{51,49}, Cédric Schwab⁴⁶, Konstantin Schweizer⁵³, Alexandr Selyunin⁶⁸, Andrea Serafini⁶², Giulio Settanta^{51,a}, Mariangela Settimo⁴⁸, Zhuang Shao³⁶, Vladislav Sharov⁶⁸, Arina Shaydurova⁶⁸, Jingyan Shi¹¹, Yanan Shi¹¹, Vitaly Shutov⁶⁸, Andrey Sidorenkov⁶⁹, Fedor Šimkovic⁷¹, Chiara Sirignano⁶², Jaruchit Siripak⁷⁴, Monica Sisti⁵⁹ Maciej Slupecki⁴³, Mikhail Smirnov²¹, Oleg Smirnov⁶⁸, Thiago Sogo-Bezerra⁴⁸, Sergev Sokolov⁶⁸, Julanan Songwadhana⁷⁴, Boonrucksar Soonthornthum⁷³, Albert Sotnikov⁶⁸, Ondřej Šrámek⁴², Warintorn Sreethawong⁷⁴, Achim Stahl⁴⁹, Luca Stanco⁶¹, Konstantin Stankevich⁷⁰, Dušan Štefánik⁷¹, Hans Steiger^{52,53}, Hans Steiger^{52,53}, Jochen Steinmann⁴⁹, Tobias Sterr⁵⁵, Matthias Raphael Stock⁵³, Virginia Strati⁵⁷, Alexander Studenikin⁷⁰, Shifeng Sun¹², Xilei Sun¹¹, Yongjie Sun²³, Yongzhao Sun¹¹, Narumon Suwonjandee⁷², Michal Szelezniak⁴⁶, Jian Tang²¹, Qiang Tang²¹, Quan Tang²⁴, Xiao Tang¹¹, Alexander Tietzsch⁵⁵, Igor Tkachev⁶⁹, Tomas Tmej⁴², Marco Danilo Claudio Torri⁵⁸, Konstantin Treskov⁶⁸, Andrea Triossi⁶², Giancarlo Troni⁶, Wladyslaw Trzaska⁴³, Cristina Tuve⁵⁶, Nikita Ushakov⁶⁹, Guillaume Vanroyen⁴⁸, Vadim Vedin⁶⁶, Giuseppe Verde⁵⁶, Maxim Vialkov⁷⁰, Benoit Viaud⁴⁸, Cornelius Moritz Vollbrecht^{51,49}, Cristina Volpe⁴⁴, Vit Vorobel⁴², Dmitriy Voronin⁶⁹, Lucia Votano⁶⁴, Pablo Walker^{6,5}, Cristina Voipe¹², Vit Vorobel¹², Dintriy Voroini^{13,1}, Lucia Votano¹², Pablo Walker^{13,5}, Caishen Wang¹⁹, Chung-Hsiang Wang⁴⁰, En Wang³⁸, Guoli Wang²², Jian Wang²³, Jun Wang²¹, Kunyu Wang¹¹, Lu Wang¹¹, Meifen Wang¹¹, Meng Wang²⁴, Meng Wang²⁶, Ruiguang Wang¹¹, Siguang Wang¹³, Wei Wang²⁸, Wei Wang²¹, Wenshuai Wang¹¹, Xi Wang¹⁷, Xiangyue Wang²¹, Yangfu Wang¹¹, Yaoguang Wang¹¹, Yi Wang¹⁴, Yi Wang²⁵, Yifang Wang¹¹, Yuanqing Wang¹⁴, Yuman Wang²⁸, Zhe Wang¹⁴, Zheng Wang¹¹, Zhimin Wang¹¹, Zongyi Wang¹⁴, Muhammad Waqas⁶⁷, Apimook Watcharangkool⁷³, Lianghong Wei¹¹, Wei Wei¹¹, Wenlu Wei¹¹, Yadong Wei¹⁹, Kaile Wen¹¹, Liangjian Wen¹¹, Christopher Wiebusch⁴⁹, Steven Chan-Fai Wong²¹, Bjoern Wonsak⁵⁰, Diru Wu¹¹, Qun Wu²⁶, Zhi Wu¹¹, Michael Wurm⁵², Jacques Wurtz⁴⁶, Christian Wysotzki⁴⁹, Yufei Xi³³, Dongmei Xia¹⁸, Xiang Xiao²¹, Xiaochuan Xie²⁹, Yuguang Xie¹¹, Zhangquan Xie¹¹, Zhizhong Xing¹¹, Benda Xu¹⁴, Cheng Xu²⁴, Donglian Xu^{32,31}, Fanrong Xu²⁰, Hangkun Xu¹¹, Jilei Xu¹¹, Jing Xu⁹, Meihang Xu¹¹, Yin Xu³⁴, Yu Xu²¹, Baojun Yan¹¹, Taylor Yan⁷⁴, Wenqi Yan¹¹, Xiongbo Yan¹¹, Yupeng Yan⁷⁴, Anbo Yang¹¹, Changgen Yang¹¹, Chengfeng Yang²⁹, Huan Yang¹¹, Jie Yang³⁸, Lei Yang¹⁹, Xiaoyu Yang¹¹, Yifan Yang¹¹, Yifan Yang², Haifeng Yao¹¹, Zafar Yasin⁶⁷, Jiaxuan Ye¹¹, Mei Ye¹¹, Ziping Ye³², Frédéric Yermia⁴⁸, Peihuai Yi¹¹, Na Yin²⁶, Xiangwei Yin¹¹, Zhengyun You²¹, Boxiang Yu¹¹, Chiye Yu¹⁹, Chunxu Yu³⁴, Peihuai Yi¹¹, Na Yin²⁶, Xiangwei Yin¹¹, Zhengyun You²¹, Boxiang Yu¹¹, Chiye Yu¹⁵, Chunxu Yu³¹ Hongzhao Yu²¹, Miao Yu³⁵, Xianghui Yu³⁴, Zeyuan Yu¹¹, Zezhong Yu¹¹, Chengzhuo Yuan¹¹, Ying Yuan¹³, Zhenxiong Yuan¹⁴, Baobiao Yue²¹, Noman Zafar⁶⁷, Vitalii Zavadskyi⁶⁸, Shan Zeng¹¹, Tingxuan Zeng¹¹, Yuda Zeng²¹, Liang Zhan¹¹, Aiqiang Zhang¹⁴, Feiyang Zhang³¹, Guoqing Zhang¹¹, Haiqiong Zhang¹¹, Honghao Zhang²¹, Jialiang Zhang²⁸, Jiawen Zhang¹¹,

Jie Zhang¹¹, Jin Zhang²⁹, Jingbo Zhang²², Jinnan Zhang¹¹, Peng Zhang¹¹, Qingmin Zhang³⁶, Shiqi Zhang²¹, Shu Zhang²¹, Tao Zhang³¹, Xiaomei Zhang¹¹, Xin Zhang¹¹, Xuantong Zhang¹¹, Xueyao Zhang²⁶, Yan Zhang¹¹, Yinhong Zhang¹¹, Yiyu Zhang¹¹, Yongpeng Zhang¹¹, Yu Zhang¹¹, Yuanyuan Zhang³¹, Yumei Zhang²¹, Zhenyu Zhang³⁵, Zhijian Zhang¹⁹, Fengyi Zhao²⁷, Jie Zhao¹¹, Rong Zhao²¹, Shujun Zhao³⁸, Tianchi Zhao¹¹, Dongqin Zheng²⁰, Hua Zheng¹⁹, Yangheng Zheng¹⁵, Weirong Zhong²⁰, Jing Zhou¹⁰, Li Zhou¹¹, Nan Zhou²³, Shun Zhou¹¹, Tong Zhou¹¹, Xiang Zhou³⁵, Jiang Zhu²¹, Kangfu Zhu³⁶, Kejun Zhu¹¹, Zhihang Zhu¹¹, Bo Zhuang¹¹, Honglin Zhuang¹¹, Liang Zong¹⁴, Jiaheng Zou¹¹

- ¹ Yerevan Physics Institute, Yerevan, Armenia
- ² Université Libre de Bruxelles, Brussels, Belgium
- ³ Universidade Estadual de Londrina, Londrina, Brazil
- ⁴ Pontificia Universidade Catolica do Rio de Janeiro, Rio de Janeiro, Brazil
- ⁵ Millennium Institute for SubAtomic Physics at the High-energy Frontier (SAPHIR), ANID, Chile
- ⁶ Pontificia Universidad Católica de Chile, Santiago, Chile
- ⁷ Universidad Tecnica Federico Santa Maria, Valparaiso, Chile
- ⁸ Beijing Institute of Spacecraft Environment Engineering, Beijing, China
- ⁹ Beijing Normal University, Beijing, China
- ¹⁰ China Institute of Atomic Energy, Beijing, China
- ¹¹ Institute of High Energy Physics, Beijing, China
- ¹² North China Electric Power University, Beijing, China
- ¹³ School of Physics, Peking University, Beijing, China
- ¹⁴ Tsinghua University, Beijing, China
- ¹⁵ University of Chinese Academy of Sciences, Beijing, China
- ¹⁶ Jilin University, Changchun, China
- ¹⁷ College of Electronic Science and Engineering, National University of Defense Technology, Changsha, China
- ¹⁸ Chongqing University, Chongqing, China
- ¹⁹ Dongguan University of Technology, Dongguan, China
- ²⁰ Jinan University, Guangzhou, China
- ²¹ Sun Yat-Sen University, Guangzhou, China
- ²² Harbin Institute of Technology, Harbin, China
- ²³ University of Science and Technology of China, Hefei, China
- ²⁴ The Radiochemistry and Nuclear Chemistry Group in University of South China, Hengyang, China
 ²⁵ Wuyi University, Jiangmen, China
- ²⁶ Shandong University, Jinan, China, and Key Laboratory of Particle Physics and Particle Irradiation of Ministry of Education, Shandong University, Qingdao, China
- ²⁷ Institute of Modern Physics, Chinese Academy of Sciences, Lanzhou, China
- ²⁸ Nanjing University, Nanjing, China
- ²⁹ Guangxi University, Nanning, China
- ³⁰ East China University of Science and Technology, Shanghai, China
- ³¹ School of Physics and Astronomy, Shanghai Jiao Tong University, Shanghai, China
- ³² Tsung-Dao Lee Institute, Shanghai Jiao Tong University, Shanghai, China
- ³³ Institute of Hydrogeology and Environmental Geology, Chinese Academy of Geological Sciences, Shijiazhuang, China
- ³⁴ Nankai University, Tianjin, China
- ³⁵ Wuhan University, Wuhan, China
- ³⁶ Xi'an Jiaotong University, Xi'an, China
- ³⁷ Xiamen University, Xiamen, China
- ³⁸ School of Physics and Microelectronics, Zhengzhou University, Zhengzhou, China
- ³⁹ Institute of Physics, National Yang Ming Chiao Tung University, Hsinchu
- ⁴⁰ National United University, Miao-Li
- ⁴¹ Department of Physics, National Taiwan University, Taipei
- ⁴² Charles University, Faculty of Mathematics and Physics, Prague, Czech Republic
- ⁴³ University of Jyvaskyla, Department of Physics, Jyvaskyla, Finland
- ⁴⁴ IJCLab, Université Paris-Saclay, CNRS/IN2P3, 91405 Orsay, France
- ⁴⁵ Univ. Bordeaux, CNRS, LP2i Bordeaux, UMR 5797, F-33170 Gradignan, France

- ⁴⁶ IPHC, Université de Strasbourg, CNRS/IN2P3, F-67037 Strasbourg, France
- ⁴⁷ Centre de Physique des Particules de Marseille, Marseille, France
- ⁴⁸ SUBATECH, Nantes Université, IMT Atlantique, CNRS-IN2P3, Nantes, France
- ⁴⁹ III. Physikalisches Institut B, RWTH Aachen University, Aachen, Germany
- ⁵⁰ Institute of Experimental Physics, University of Hamburg, Hamburg, Germany
- ⁵¹ Forschungszentrum Jülich GmbH, Nuclear Physics Institute IKP-2, Jülich, Germany
- ⁵² Institute of Physics and EC PRISMA⁺, Johannes Gutenberg Universität Mainz, Mainz, Germany
- ⁵³ Technische Universität München, München, Germany
- ⁵⁴ Helmholtzzentrum für Schwerionenforschung, Planckstrasse 1, D-64291 Darmstadt, Germany
- ⁵⁵ Eberhard Karls Universität Tübingen, Physikalisches Institut, Tübingen, Germany
- ⁵⁶ INFN Catania and Dipartimento di Fisica e Astronomia dell Università di Catania, Catania, Italy
- ⁵⁷ Department of Physics and Earth Science, University of Ferrara and INFN Sezione di Ferrara, Ferrara, Italy
- ⁵⁸ INFN Sezione di Milano and Dipartimento di Fisica dell Università di Milano, Milano, Italy
- ⁵⁹ INFN Milano Bicocca and University of Milano Bicocca, Milano, Italy
- ⁶⁰ INFN Milano Bicocca and Politecnico of Milano, Milano, Italy
- ⁶¹ INFN Sezione di Padova, Padova, Italy
- ⁶² Dipartimento di Fisica e Astronomia dell'Università di Padova and INFN Sezione di Padova, Padova, Italy
- ⁶³ INFN Sezione di Perugia and Dipartimento di Chimica, Biologia e Biotecnologie dell'Università di Perugia, Perugia, Italy
- ⁶⁴ Laboratori Nazionali di Frascati dell'INFN, Roma, Italy
- ⁶⁵ University of Roma Tre and INFN Sezione Roma Tre, Roma, Italy
- ⁶⁶ Institute of Electronics and Computer Science, Riga, Latvia
- ⁶⁷ Pakistan Institute of Nuclear Science and Technology, Islamabad, Pakistan
- ⁶⁸ Joint Institute for Nuclear Research, Dubna, Russia
- ⁶⁹ Institute for Nuclear Research of the Russian Academy of Sciences, Moscow, Russia
- ⁷⁰ Lomonosov Moscow State University, Moscow, Russia
- ⁷¹ Comenius University Bratislava, Faculty of Mathematics, Physics and Informatics, Bratislava, Slovakia
- ⁷² Department of Physics, Faculty of Science, Chulalongkorn University, Bangkok, Thailand
- ⁷³ National Astronomical Research Institute of Thailand, Chiang Mai, Thailand
- ⁷⁴ Suranaree University of Technology, Nakhon Ratchasima, Thailand
- ⁷⁵ Department of Physics and Astronomy, University of California, Irvine, California, U.S.A.
- ^a Now at Istituto Superiore per la Protezione e la Ricerca Ambientale, Via Vitaliano Brancati, 48, 00144 Roma, Italy